

4670

Just leap with our Colour of the Year 2025 **TRUE JOY**™

IF YOU DREAM IT YOU CAN CREATE IT

let's colou

COLOUR TRENDS 2025



Ready to make the leap? Find out more about True Joy™ at Dulux.com

This ColourFutures^W reference manual is and remains the property of AkzoNobel N.V. and is loaned on condition that it is used solely to specify products manufactured/or supplied by AkzoNobel N.V. (and other companies in the AkzoNobel Group) and on condition that it shall be returned to AkzoNobel N.V. on demand. The contents of this reference manual are for information only. No representation or warranty is given, nor liability accepted, regarding the information given. We have reproduced paint colours as faithfully as printing will allow. However, the shape, size and lighting of a surface can influence the appearance of the final colour.

COLOUR TRENDS 2025

FIND THE RIGHT COLOUR STORY FOR YOU AND MAKE ANY SPACE, YOUR SPACE.





Heleen van Gent, Creative Director, AkzoNobel's Global Aesthetic Center

INTRODUCING DULUX COLOUR OF THE YEAR 2025



"Every year we share insights at our Global Forecast Meeting to find out the mood of moment around the world. This year, we discovered that there is a growing sense that life must be better elsewhere. In times like these, there's a desire to break

To inspire us, our homes and spaces need to fill us with optimism, pride, imagination and creativity. So, our colour experts have created a Colour of the Year and three colour stories that provide you with just the colours you need today. Our uplifting yellow helps you break out of your bubble. With True Joy™ you can create joyful pops of colour and add excitement to your walls. It can be used on its own as a bold

statement colour or as an accent colour in combination with a colour story. Either way, it allows you take a leap and transform

free, press reset and welcome in the new.

BOLD COLOUR STORY



HUMAN COLOUR STORY



PROUD COLOUR STORY




Heleen van Gent

your home with confidence."

"DULUX COLOUR OF THE YEAR 2025, PUTS JOY ON YOUR WALL AND A SMILE ON YOUR FACE"

Heleen van Gent



Manuscript 40YY 60/103 TRUE JOY (Gold Curry) 40YY 49/546 COY 2025 Highland Plains 10YY 41/175

ONE ROOM, FOUR WAYS

Adding True Joy™ to ready-made combinations helps you transform the look and feel of your living room in a variety of ways.



TRUE JOY (Gold Curry) 40YY 49/546

50YY 49/191

Quiet Hideaway 81YY 81/016 THE HUMAN COLOUR STORY

SPACE

ARTISANAL

TrueJoy™ brings the

to earthy whites in an open-plan living area, while furniture and furnishings made from natural materials connect us to the beauty of imperfections.

natural glow of sunshine

AN

THE PROUD COLOUR STORY

AN ECLECTIC SPACE

Reflecting the unique cultures around us, these colours create a living room that feels warm and cosy somewhere anyone can feel at home.





THE BOLD COLOUR STORY

AN ADVENTUROUS SPACE

An uplifting orange statement wall framed by True Joy™ creates a living room that feels active and exciting. Pops of coloured furnishings add even more energy to the room, wherever your eyes wander.



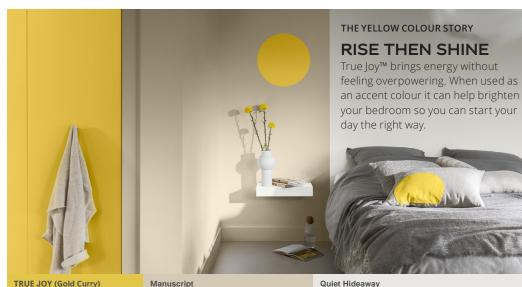
THE YELLOW COLOUR STORY

A LIVELY SPACE

Just a small amount of True Joy[™] can energise the biggest of spaces. Partnering a bold accent colour with neutral colours creates an active space that helps inspire us.

ONE BEDROOM, FOUR WAYS

Splashing a hint of True Joy™ to ready-made combinations helps you transform your bedroom with a variety of different ideas.



TRUE JOY (Gold Curry) 40YY 49/546 COY 2025

Manuscript 40YY 60/103

THE PROUD COLOUR STORY

MAKE IT PERSONAL

Bedrooms are personal spaces. Pair the proud colour palette with furnishings you've gathered from your life to create a space that proudly reflects who you are.



81YY 81/016



Executive 70RR 64/034

THE BOLD COLOUR STORY KICKSTART YOUR DAY

Bring energy and excitement to your bedroom with soft pastels and bold colours that inspire you to get up and get going.



40YY 49/546

COY 2025

TRUE JOY (Gold Curry) 40YY 49/546 COY 2025

81YY 81/016

THE HUMAN COLOUR STORY

WAKE NATURALLY

Bring the outside in with these raw and earthy tones. Shades inspired by raw materials, such as clay and wood, reflect the natural light from outside, allowing you to wake up more naturally.

OUR BOLD COLOUR STORY

Bright, bold and uplifting shades balanced by neutral shades and topped with True Joy™ can create a fun, friendly and upbeat backdrop without overpowering a room.



BEDROOM A RAY OF LIGHT

Sunrise or sunset, our bold colours complement the different shades of daylight entering your bedroom without feeling unnatural.



LIVING ROOM

BRING THE VIBE

Contrasting colours create a positive and exciting environment for your guests, helping to stimulate every conversation.

WORKSPACE THINK

Bold tones bring energy to your workspace helping you to think more creatively and work productively. These colours also create an exciting back drop for your home office.

CREATIVELY

KITCHEN TRY SOMETHING NEW

Experiment in the kitchen with our bright and bold colours, created to bring spontaneity to your spaces and inspire you to try something new.





Coastal Beige 90YR 51/109 Teracotta Pot 26YR 18/404 TRUE JOY (Gold Curry) 40YY 49/546 COY 2025

OUR HUMAN COLOUR STORY

Our human colours celebrate human craftsmanship. Shades of wood and clay reflect the raw materials used in these hand-made processes.



WORKSPACE THINK OUTSIDE THE BOX

True Joy[™] not only works on walls but can be used as a trim paint on wooden surfaces like tables and cabinets to create pops of colour in this artisanal space. <image><text><text>

KITCHEN

A NATURAL STATEMENT

These colours complement both light woods and dark woods allowing them to take pride and place in your kitchen. Here, subtle framing around the window brings the natural glow of sunshine into your space.

LIVING ROOM

BRING THE OUTSIDE IN

The vanilla freeform shape reflects the raw imperfect beauty of the world, while True Joy™ brings the warm natural light of the outside, inside.

BEDROOM

40YY 49/546

FLOW FROM ONE ROOM TO ANOTHER


60YR 09/086

These colours work brilliantly from room to room. Here, the colours flow from a bedroom to an en-suite, partnering the whites, tiles and porcelain of the bathroom's fittings and furnishings.



Roma HazeQuiet Hideaw10YY 54/03481YY 81/016

TRUE JOY (Gold Curry 40YY 49/546 COY 2025



OUR PROUD COLOUR STORY

Somewhere that feels rooted, where we can be proud of all that we are. A place that's rich with layers of diverse, individual influences.



KITCHEN

MAKE OPEN SPACES MORE INTIMATE

Our proud colours create intimate spaces in open living rooms and kitchens. Whatever the room layout, these deep colours will flourish.



40YY 49/546 COY 2025

BEDROOM

A REFLECTION OF YOU

Create a personal space that proudly reflects your unique identity and roots. These colours come alive when partnered with furnishings you've gathered from around the world.

LIVING ROOM

COY 2025

MAKE YOUR GUESTS FEEL AT HOME

Inspired by earthy tones and the natural dyes from around the world, these deep and rich colours make any space feel like home.



50YR 21/318

(Gold Curry) 40YY 49/546

WORKSPACE

CREATE YOUR INSPIRATION

Create a space that inspires you. Colours inspired by different cultures help empower you to think differently every time you enter your home office.



Macchiato Morning 77YR 26/391

TRUE JOY (Gold Curry) 40YY 49/546 COY 2025

HOW TO FREEFORM WITH CONFIDENCE





Gather your paint materials.



Prepare your base colour (the one which is used most).




Sketch out your designs and then choose your favourite.



Paint your first colour with a roller. This acts as a base layer.

All the colours in our 2025 collection are made to work together. By creating a freeform shape with multiple colours, you can create a subtle but striking feature wall. Follow our easy step-by-step guide to discover how to do it or read the article and watch the accompanying video at dulux.com



Double check your design.



Loosely measure and mark your horizontal and vertical lines with chalk.



Freehand your shape and then apply your second colour.



Continue the process with your third colour.



Make sure to use a paint brush to cut in.



Add the finishing touches for a tight design.



True Joy™ on your walls brings a smile to your face.



Celebrate and enjoy the end result for years to come.

HOW TO COMBINE OUR 2025 COLOURS

Every year we create new, bespoke colour palettes to complement our Colour of the Year. This is so you can be confident that the colours you choose, will work together. See the endless possibilities at dulux.com





COMBINE COLOURS EASILY WITH JUST 3 SIMPLE STEPS




Find a perfect pairing next to your colour: one place up, down, left or right.



2 MATCH

> Complete your colour match with our Colour of the Year. For the best white, pick the lightest colour at the top of the palette.




TRY OUT TONE-ON-TONE

If you combine our colours vertically you will create a harmonious look. See how we've created a subtle and unified scheme.

COMBINE COLOURS FOR CONTRAST

By combining colours that are next to each other on the colour card, you can create a contrasting look that brings energy to any space.





BE YOUR OWN DESIGNER

All our colours work together no matter how you use them and our Colour of the Year, True Joy™ works with all colours. So, you can choose a simple scheme, or combine it with multiple to create your own signature look.

WITH YOU WHEN YOU LEAP

Inspired to help you leap out of your comfort zone with our 2025 Colour of the Year and complementary colours? Here's how Dulux can help you start a transformation...



STEP 1: FIND INSPIRATION

Inspiration can come from anywhere. And now, with the easy-touse Dulux Visualiser App and the new colour picker technology, you can experiment and play with bringing colours to life in your home. If you dream it, you can create it, you just have to believe it. Just leap!





STEP 3: CHOOSE YOUR PAINT TYPE

Next, decide on your paint finishes. We have a wide selection to suit every surface, from walls to woodwork and metal. Our paint ranges have unrivalled depth of colour and will keep your interior looking beautiful for longer. To find your nearest True Joy™ stockist, visit dulux.com

STEP 4: GET CREATIVE

Now that you've chosen your colours, found the right finish and are ready to paint, the fun can really begin. At dulux.com, you'll find lots of inspiration and ideas, along with expert tips and easy-to-follow, step-by-step advice to help you bring your walls to life. Whatever type of decorating project you're planning, we're here to help you explore the possibilities of paint.

STEP 2: TEST YOUR COLOURS

Once you've decided on a colour you can start to pick certain shades. Use our Dulux Colour Testers to fine-tune your colour choice. With a built-in mini roller, they're easy to use and mess-free, so you can see what works best in your space. Order at dulux.com – they'll even fit through a letterbox.

